# SSA3000X Series Spectrum Analyzer



SIGLENT TECHNOLOGIES CO.,LTD



#### SSA3032X

#### SSA3021X

#### **General Description**

Siglent's SSA3000X series of spectrum analyzers have a frequency range of 9 kHz to 2.1 GHz / 3.2 GHz. With their light weight, small size, and friendly user interface, the SSA3000X offer a bright easy to read display, powerful and reliable automatic measurements, and plenty of powerful features. Applications include broadcast monitoring/evaluation, site surveying, EMI pre-compliance, research and development, education, production, and maintenance.

#### **Features and Benefits**

- All-Digital IF Technology
- -161 dBm/Hz Displayed Average Noise Level (Typ.)
- -98 dBc/Hz @10 kHz Offset Phase Noise (1 GHz, Typ.)
- Total Amplitude Accuracy < 0.7 dB
  </p>
- Standard Preamplifier
- Up to 3.2 GHz Tracking Generator Kit (Opt.)
- Reflection Measurement Kit (Opt.)
- Advanced Measurement Kit (Opt.)
- 10.1 Inch WVGA (1024x600) Display



#### **Model and Main index**

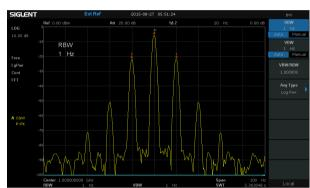
Model	SSA3032X	SSA3021X
Frequency Range	9 kHz~3.2 GHz	9 kHz~2.1 GHz
Resolution Bandwidth	1 Hz~1 MHz, in 1-3-10 sequence	1 Hz~1 MHz, in 1-3-10 sequence
Displayed Average Noise Level	-161 dBm/Hz, Normalize to 1 Hz (typ.)	-161 dBm/Hz, Normalize to 1 Hz (typ.)
Phase Noise	< -98 dBc/Hz@1 GHz, 10 kHz offset	< -98 dBc/Hz@1 GHz, 10 kHz offset
Amplitude Precision	< 0.7 dB	< 0.7 dB

#### **Design features**

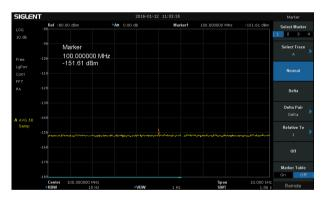
# Easy to operate, Support four independent traces and cursors



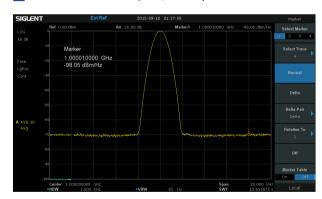
#### ■ 1 Hz Minimum Resolution Bandwidth (RBW)



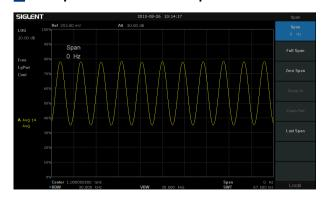
#### -151 dBm Displayed Average Noise Level (RBW=10 Hz)



#### Phase noise -98 dBc/Hz@ 1 GHz, offset 10 kHz



#### Zero span and demodulation capabilities

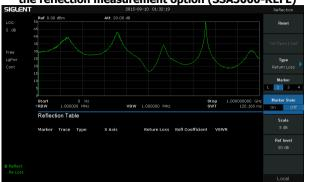


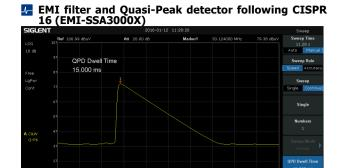
## Advanced measurement kit (AMK-SSA3000X) includes on-screen ACPR measurements



#### **Design features**

On-screen VSWR/Return Loss measurements with the reflection measurement option (SSA3000-REFL)





#### **Specifications**

Specifications are valid under the following conditions: The instrument is within the calibration period, has been stored between 0 and 50°C for at least 2 hours prior to use, and has been powered on and warmed up for at least 40 minutes. The specifications include the measurement uncertainty, unless otherwise noted.

Specifications: All products are guaranteed to meet published specifications when operating temperatures from 5 to 45°C, unless otherwise noted.

**Typical:** Performance deemed typical implies that 80 percent of the measurement results will meet the typical published performance with a 95th percentile confidence level at room temperature (approximately 25°C). Typical performance is not warranted and does not include measurement uncertainty.

Nominal: The expected performance or design attribute

Frequency Frequency range Frequency resolution Frequency Span Range Accuracy	9 kHz-3.2 GHz 1 Hz	9 kHz-2.1 GHz 1 Hz	
Frequency resolution  Frequency Span  Range			
Frequency Span Range	1 Hz	1 Hz	
Range			
Accuracy	0 Hz, 100 Hz to 3.2 GHz	0 Hz, 100 Hz to 2.1 GHz	
•	± Span / (number of sweep points - 1)		
Internal Reference Source			
Reference frequency	10.000000 MHz		
frequency reference accuracy	± [(time since last adjustment × frequency aging rate) + temperature stability + calibration accuracy]		
Initial calibration accuracy	<1 ppm		
Temperature stability	<1 ppm/year, 0 °C ~50 °C		
Frequency aging rate	<0.5 ppm/first year, 3.0 ppm/20 years		
Marker			
Marker resolution	Span / (number of sweep points - 1)		
Marker uncertainty	$\pm$ [frequency indication $\times$ frequency reference uncertainty + 1% $\times$ span + 10% $\times$ resolution bandwidth + marker resolution]		
Frequency counter resolution	1 Hz		
Frequency counter uncertainty	± [frequency indication × frequency reference accuracy + counter resolution]		
Bandwidths			
Resolution bandwidth (-3dB)	1 Hz~1 MHz*, in 1-3-10 sequence		
Resolution filter shape factor	< 4.8:1 (60 dB:3 dB), Gaussian-like		
RBW uncertainty	<5%		
Video bandwidth (-3dB)	1 Hz ~3 MHz, in 1-3-10 sequence		
VBW uncertainty	<5%		

<sup>\*</sup>The DANL with RBW set to 1 or 3 Hz will be similar to 10 Hz.

Amplitude and Level				
Measurement range	DANL to +10 dBm, 100 kHz~1 MHz,	preamplifier off		
	DANL to +20 dBm, 1 MHz~3.2 GHz, preamplifier off			
Reference level	-100 dBm to +30 dBm, 1 dB steps			
Preamplifier	20 dB (nom.), 9 kHz~3.2 GHz			
Input attenuation	0~51 dB, 1 dB steps			
Maximum input DC voltage	+/- 50 V <sub>DC</sub>			
Maximum average RF power	30 dBm, 3 minutes, fc≥10 MHz, atte	nuation >20 dBm, prea	mp off	
Maximum damage level	33 dBm, fc≥10 MHz, attenuation >2	0 dBm, preamp off		
Displayed Average Noise L	evel (DANL)			
	$20~^{\circ}\text{C} \sim 30~^{\circ}\text{C}$ ,attenuation = 0 dB, sa	ample detector, trace ave	erage >50	
		RBW=10 Hz		Normalization to 1 Hz
	9 kHz~100 kHz	-100 dBm (nom.)		-110 dBm (nom.)
	100 kHz ~1 MHz	-97 dBm, -101 dB	Bm (typ.)	-107 dBm,-111 dBm (typ.)
Preamp off	1 MHz~10 MHz	-122 dBm, -126 d	dBm (typ.)	-132 dBm,-136 dBm (typ.)
	10 MHz~200 MHz	-127 dBm,-131 d	Bm (typ.)	-137 dBm,-141 dBm (typ.)
	200 MHz~2.1 GHz	-122 dBm, -126 d	dBm (typ.)	-132 dBm,-136 dBm (typ.)
	2.1 GHz~3.2 GHz	-116 dBm, -122 d	dBm (typ.)	-126 dBm,-132 dBm (typ.)
	9 kHz~100 kHz	-107 dBm (nom.)		-117 dBm (nom.)
	100 kHz ~1 MHz	-122 dBm, -127 d	dBm (typ.)	-132 dBm,-137 dBm (typ.)
	1 MHz~10 MHz	-138 dBm, -144 d	dBm (typ.)	-148 dBm,-154 dBm (typ.)
Preamp on	10 MHz~200 MHz	-146 dBm, -151 d	dBm (typ.)	-156 dBm,-161 dBm (typ.)
	200 MHz~2.1 GHz	-140 dBm, -143 d		-150 dBm,-153 dBm (typ.)
	2.1 GHz~3.2 GHz	-135 dBm, -139 d		-145 dBm,-149 dBm (typ.)
Phase Noise		, , , , , , , , , , , , , , , , , , , ,	(-) - )	(4)
nuse rioise	20 °C 0.30 °C fc-1 GHz			
Phase noise	20 °C ~30 °C ,fc=1 GHz  <-95 dBc/Hz @10 kHz offset, <-98 dBc/Hz (typ.)  <-96 dBc/Hz @100 kHz offset, <-97 dBc/Hz (typ.)  <-115 dBc/Hz @1 MHz offset, <-117 dBc/Hz (typ.)			
Level Display				
Logarithmic level axis	10 dB to 200 dB			
inear level axis	0 to reference level			
Units of level axis	dBm, dBmV, dBμV, dBμA, V, W			
Number of display points	751			
Number of traces	4			
Frace detectors	Positive-peak, Negative-peak, Sampl	a Normal Average (Vol	taga/DMC/\/idaa\	Quasi poak (with EMI option)
		, , , ,	tage/KM3/Video),	Quasi-peak (with Livit option)
Frace functions	Clear write, Max Hold, Min Hold, View	w, Biank, Average		
Frequency Response	20 02 1 20 02 200/ 1 700/ 1 11	1	20 10 6	5 50 MH
Preamp off	20 °C to 30 °C , 30% to 70% relative humidity, attenuation = 20 dB, reference frequency 50 MHz $\pm 0.8$ dB, $\pm 0.4$ dB, $(hm)$			
Preamp on	±0.4 dB, (typ.) ±0.9 dB, ±0.5 dB, (typ.)			
Error and Accuracy	, , , ,			
Resolution bandwidth switching	10 kHz RBW			
uncertainty Input attenuation switching	Logarithmic resolution $\pm 0.2$ dB, liner resolution $\pm 0.01$ , nominal			
uncertainty	±0.5 dB			nuation = 20 dB, 95th percentile reliability
Absolute amplitude accuracy	preamp off	, TOTT - I NIZ/		t signal -20 dBm
Absolute amplitude accuracy				•
	preamp on ±0.5 dB, input signal -40 dBm  20 °C to 30 °C, Fc>100 kHz, input signal -50 dBm~0 dBm, RBW = 1 kHz, VBW = 1 kHz, peak detector, attenuation = 20 preamp off 95th percentile reliability.			
Total amplitude accuracy	20 °C to 30 °C , Fc>100 kHz, input spreamp off, 95th percentile reliability		RBW = 1  kHz, VE	BW = 1 kHz, peak detector, attenuation = 20 c
Total amplitude accuracy			RBW = 1 kHz, VE	3W = 1 kHz, peak detector, attenuation = 20 c

Amplitude Characteristic		
Distortion and Spurious Responses		
Second harmonic distortion	fc≥50 MHz, mixer level -30dBm, attenuation = 0 dB, preamp off, 20 $^{\circ}$ C to 30 $^{\circ}$ C , typ65 dBc	
Third-order intercept	fc $\geq$ 50 MHz, two -20 dBm tones at input mixer spaced by 100 kHz, attenuation = 0 dB, preamp off, 20 °C to 30 °C , typ. $+10$ dBm	
1dB Gain Compression	fc $\geq$ 50 MHz, attenuation = 0 dB, preamp off, 20 °C to 30 °C , nom. >-5 dBm	
Residual response	input terminated = 50 $\Omega, attenuation$ = 0 dB, 20 °C to 30 °C , typ. <-90 dBm	
Input related spurious	Mixer level = -30 dBm, 20 $^{\circ}$ C to 30 $^{\circ}$ C <-65 dBc	

Sweep and Trigger		
Sweep time	1 ms to 3000 s	
Sweep accuracy	Accuracy, Speed	
Sweep mode	Sweep	FFT
	RBW=30 Hz~1 MHz	RBW=1 Hz~10 kHz
Sweep rule	Single, Continuous	
Trigger source	Free, Video, External	
External trigger	5 V TTL level, rising edge/falling edge	

Tracking Generator (Option)		
	SSA3032X	SSA3021X
Frequency range	100 kHz~3.2 GHz	100 kHz~2.1 GHz
RBW	30 Hz~1 MHz, only sweep mode	
Output level	-20 dBm~0 dBm	
Output level resolution	1 dB	
Output flatness	+/-3 dB	
Output maximum reverse level	Mean power:30 dBm,DC: ±50 V <sub>DC</sub>	

EMI Receiver Measurement (Option)		
Resolution bandwidth (6 dB)	200 Hz,9 kHz,120 kHz	
Detector	Quasi-peak (following CISPR 16-1-1)	
Dwell time	0 us~10 s	
PC Application Software	EasySpectrum EMI pre-compliance test Software	
Reflection Measurement (Option)		
Function	VSWR, Return loss, Reflct coefficient	
Advanced Measureme	nt (Option)	
Function	Channel power, Adjacent channel power ratio, Time domain power, Occupied bandwidth, Third-order intercept, Spectrum monitor	

External input and external output	ut and external output
------------------------------------	------------------------

Front panel RF input	50 Ω, N-female
Front panel TG output	50 Ω, N-female
10 MHz reference output	10 MHz, >0 dBm, 50 $\Omega$ , BNC-female
10 MHz reference input	10 MHz, -5 dBm~+10 dBm, 50 Ω, BNC-female
External Trigger input	1 kΩ. 5 V TTL , BNC-female

#### **Communication Interface**

Weight

USB Host	USB-A 2.0 +
USB Device	USB-B 2.0
LAN	LAN (VXI11), 10/100 Base, RJ-45

#### **General Specification** TFT LCD, 1024×600(waveform area 751×501), 10.1 inch Display Storage Internal (Flash) 256 MByte, External (USB storage device) 32 GByte Source Input voltage range (AC) 100 V~240 V, AC frequency supply 45 Hz~440 Hz, Power consumption 30 W Working temperature 0 $^{\circ}\text{C}$ to 50 $^{\circ}\text{C}$ , Storage temperature -20 $^{\circ}\text{C}$ to 70 $^{\circ}\text{C}$ Temperature 0 °C to 30 °C , $\leq\!95\%$ Relative humidity; 30 °C to 50 °C , $\leq\!75\%$ Relative humidity Humidity Dimensions 393 mm×207 mm×116.5 mm (W×H×D) Contain tracking generator 4.60 kg (10.1 lb)

#### **Electromagnetic Compatibility and Safety**

EMC	EN 61326-1:2013
Electrical safety	EN 61010-1:2010

### **Ordering Information**

<b>Product Description</b>	SSA3000X Spectrum Analyzer	Order Number
Product code	Spectrum Analyzer, 9 kHz~3.2 GHz	SSA3032X
Product code	Spectrum Analyzer, 9 kHz~2.1 GHz	SSA3021X
Standard configurations	A Quick Start, A USB Cable, A Power Cord, A Calibration Certificate $$	QG-SSA3000X
	Tracking Generator Kit	TG-SSA3000X
	Advanced Measurement Kit	AMK-SSA3000X
Utility Options	Utility Kit: N(M)-SMA(M) cable N(M)-N(M) cable N(M)-BNC(F) adaptor(2 pcs) N(M)-SMA(F) adaptor(2 pcs) 10 dB attenuator	UKitSSA3X
	N(M)-SMA(M) cable	N-SMA-6L
	N(M)-N(M) cable	N-N-6L
	N(M)-BNC(M) cable	N-BNC-2L
	Soft carrying bag	BAG-S2
	Rack Mount Kit	SSA-RMK
EMI Options	EMI Measurement Kit: EMI Filter and Quasi Peak Detector, EMI test option in EasySpectrum Software	EMI-SSA3000X
	Near Field Probe:H field probe sets(25 mm, 10 mm, 5 mm, 2mm), 30 MHz $\sim$ 3.0 GHz	SRF5030
	Near Field Probe:H field probe sets(20 mm, 10 mm, 5 mm) , E field probe (5 mm), 300 kHz $\sim\!\!3.0~{\rm GHz}$	SRF5030T
	Tracking Generator Kit	TG-SSA3000X
	Reflection Measurement Kit	SSA3000-REFL
Reflection Measurement Options	VSWR Bridge Kit: VSWR Bridge(1 MHz~2.5 GHz) N(M)-N(M) adaptor(2 pcs)	RB3X25



# SSA3000X Series Spectrum Analyzer



#### **About SIGLENT**

SIGLENT is an international high-tech company, concentrating on R&D, sales, production and services of electronic test & measurement instruments.

SIGLENT first began developing digital oscilloscopes independently in 2002. After more than a decade of continuous development, SIGLENT has extended its product line to include digital oscilloscopes, function/arbitrary waveform generators, RF generators, digital multimeters, DC power supplies, spectrum analyzers, vector network analyzers, isolated handheld oscilloscopes, electronic load and other general purpose test instrumentation. Since its first oscilloscope, the ADS7000 series, was launched in 2005, SIGLENT has become the fastest growing manufacturer of digital oscilloscopes. We firmly believe that today SIGLENT is the best value in electronic test & measurement.

#### **Headquarters:**

SIGLENT Technologies Co., Ltd Add: Bldg No.4 & No.5, Antongda Industrial Zone, 3rd Liuxian Road, Bao'an District, Shenzhen, 518101, China Tel: +86 755 3688 7876

Fax: +86 755 3359 1582 Email: sales@siglent.com Website: int.siglent.com

#### USA:

SIGLENT Technologies America, Inc 6557 Cochran Rd Solon, Ohio 44139

Tel: 440-398-5800 Toll Free: 877-515-5551 Fax: 440-399-1211 Email: info@siglent.com Website: www.siglentna.com

#### **Europe:**

SIGLENT Technologies Germany GmbH Add: Staetzlinger Str. 70

86165 Augsburg, Germany
Tel: +49(0)-821-666 0 111 0
Fax: +49(0)-821-666 0 111 22
Email: info-eu@siglent.com
Website: www.siglenteu.com

Follow us on Facebook: SiglentTech

