# DataSheet-2020.03

**SSIGLENT®** 

# SHS1000 Series Handheld Digital Oscilloscope



# SHS1102 SHS1062

### Introduction

SHS1000 series are dual isolated channel handhold oscilloscopes with patent IsolatedChannel technology. SHS1000 series integrate functions as Oscilloscope, Multimeter and Recorder

SHS1000 Series provides isolation from ground and isolation between channels allowing you to take floating measurements without worrying about damaging circuitry.

100 MHz Bandwidths, 1GS/s real-time sampling per channel, up to 50GSa/s equivalent sampling rate, 2Mpts memory depth. Support Scope TrendPlot, Meter TrendPlot and Scope Waveform Record, record length up to 7Mpts. 5.7 inch TFT color LCD display. Support USB storage and internal memory. Battery included, handhold available, convenient for outdoor measurement.

# **Applications**

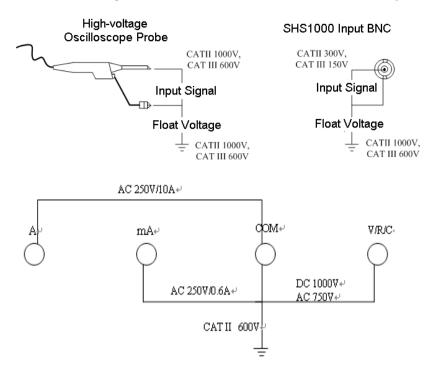
- Power electronics test, such as Switch mode power supply, Inverter, Converter and Lighting electronics.
- Wind power, PV power and other new energy equipment test
- Automotive electronic, electric vehicles test
- Industrial Power systems strong power test
- Electrical industrial site commissioning and test
- Field test
- Applications from microelectronic circuits to power electronics, in fields floating measurements or locale site measurements needed
- Education

#### **Features & Benefits**

- SHS1000 Series have 2 channels; provide functions as Oscilloscope, Multimeter and Recorder (TrendPlot and waveform Recorder).
- ✓ SHS1000 Series with patent isolated channel technology provide isolation from ground and isolation between channels
- CATII1000V and CATIII600V between two channels references, between channels reference and earth ground
  CATII600V and CATIII300V between channels reference and Multimeter input reference
- CATII300V and CATIII150V input direct

  CATII1000V and CATIII600V input with 10: 1 probe
- 4 5.7 inch TFT color LCD display
- 100MHz Bandwidth, 1GS/s real-time sampling per channel, up to 50GSa/s equivalent sampling rate, 2Mpts memory depth
- 6000 counts Multimeter, provides measurements of DCV, ACV, DCI, ACI, Resistance, Diode, Capacitance, Continuity
- Support Scope TrendPlot, Meter TrendPlot and Scope Recorder
- Automatic and manual trigger modes Trigger types: Edge, Pulse, Video, Slope and Alternative
- 32 automatic waveform measurements, 3 cursor measure modes
- ▶ Digital Filter functions: Low pass filter, High pass filter, Band pass filter, Band limit filter
- Math functions: +, ×, ÷,FFT operations
- Multiple Language User Interface
- ✓ Standard setup interface: USB Device, USB Host
- Support USB storage and update
- Rechargeable battery and battery charger / line power adapter included

# Isolated input, make measurements in security



- Patent IsolatedChannel technology used in SHS1000 series oscilloscopes, dual channel, and 100MHz bandwidth
- CATII300V and CATIII150V maximum BNC input voltage direct, CATII1000V and CATIII600V with standard 10:1 probe
- CATII1000V and CATIII600V maximum voltage between two channels references
- CATII600V and CATIII300V maximum voltage between Multimeter input reference and the ground

# High-performance oscilloscope

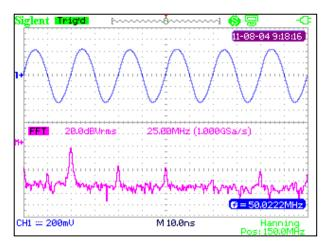
- The SHS1000 series channels are isolated from each other; real-time sampling rate is up to 1GSa/s per channel, equivalent sampling rate up to 50GSa/s
- · 2Mpts memory depth
- Dynamic and broad input voltage range, 5mV/div~100V/div direct input
- Math functions: +, ×, ÷, and FFT
- Digital Filter functions:

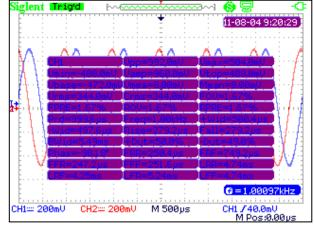
Low pass filter, High pass filter, Band pass filter, Band limit filter

- 32 types of automatic waveform measurements, 3 cursor measure modes
- Automatic and manual trigger modes

Trigger types: Edge, Pulse, Video, Slope and Alternative

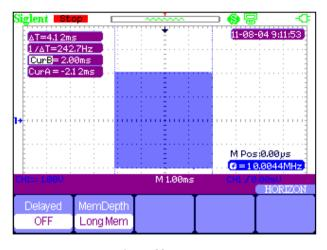
- Support EasyScopeX software
- Multiple Language User Interface, support Multilingual help system online

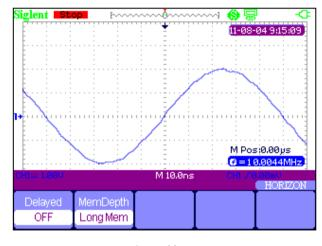




FFT

32 types of measurements



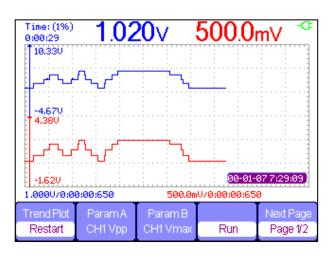


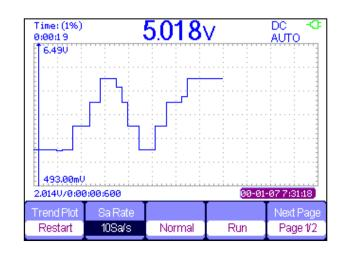
Long Memory

**Long Memory** 

### TrendPlot

- Scope TrendPlot records scope measurement data in scan mode, 800K points capacity, more than 24 hours recording time
- Meter TrendPlot records multimeter measurement data, 1.2M points recording depth, at 0.5GSa/s, recording time 8120 hours
- Recording results export available, convenient for father analysis
- Two kinds of display mode, 'ALL' and 'NORMAL'; support zoom and cursor
- Support recording real time





Scope TrendPlot

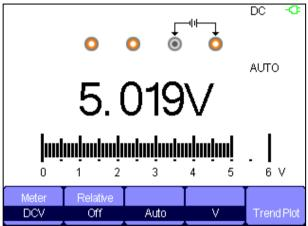
Meter TrendPlot

# Scope Recorder

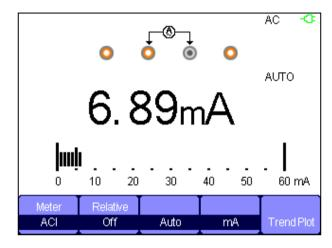
- Recording scope waveform continually in scan mode
- Support recording, replay and zoom function
- 7M points memory depth,18 hours recording time
- 4GB in USB storage mode, 3000hours recording time

## **Multimeter**

- 6000 counts high performance Multimeter
- Providing measurements of DCV, ACV, DCI, ACI, Resistance, Diode, Capacitance, Continuity







**ACI** measurement

# Specification

Scope		
Туре		
Bandwidth	60MHz	100MHz
Rise Time	≤ 5.8ns	≤ 3.5ns
Real Time Sampling Rate	Single Channel: 1GSa/s, Double Channels: 500MSa/s	
Equivalent Sampling Rate	50GSa/s	
Memory Depth	2Mpts	
Time Base Range	5 ns/ div - 50s/ div	2.5ns/ div - 50s/ div
Scan Range	100ms/ div ~ 50s/ div	
Vertical Sensitivity	5mV/div - 100V/div(1-2-5 order)	
Vertical Resolution	8 bits	
Trigger Types	Edge, Pulse, Video, Slope, Alternative	
Frequency Counter	6 bits	
Connection	USB Device, USB Host	
Math	+, -, * , /, FFT	
Oscilloscope Trend Plot	800K points	

Maximum Resolution         6000           Function         Range         Resolution         accuracy           ACCURDING         CROUNT         100 /v         (±1%415-dight)           DE Voltage         60000 /v         100 /v         (±1%415-dight)           DE Voltage         60000 /v         10m /v         (±1%45-dight)           DE Voltage (20Hz ~ 400Hz)         60000 /v         100 /v         (±1%45-dight)           AC Voltage (20Hz ~ 400Hz)         60000 /v         10m /v         (±1%45-dight)           AC Voltage (20Hz ~ 400Hz)         60000 /v         10m /v         (±1%45-dight)           AC Voltage (20Hz ~ 400Hz)         60000 /v         10m /v         (±1%45-dight)           AC Voltage (20Hz ~ 400Hz)         60000 /v         10m /v         (±1%45-dight)           AC Current <sup>(4)</sup> 60000 /v         100 /v         (±3%45-dight)           AC Current <sup>(4)</sup> 60000 /v         10m /v         (±3%45-dight)           AC Current <sup>(4)</sup> 60000 /v         10m /v         (±3%45-dight)           AC Current <sup>(4)</sup> 60000 /v         10m /v         (±3%45-dight)           AC Current <sup>(4)</sup> 20000 /v         10m /v         (±3%45-dight)           AC Current <sup>(4)</sup> 20000 /v <th< th=""><th>Meter</th><th></th><th></th><th></th></th<>	Meter				
De Voltage         60.00 mV         100.0V         (=1%215dight)           De Voltage         60.00 V         1mV         (=1%25dight)           60.00 V         100m V         (=1%25dight)           60.00 V         100m V         (=1%25dight)           AC Voltage (20Hz ~ 400Hz)         60.00 mV         100 V         (=1%25dight)           AC Voltage (20Hz ~ 400Hz)         60.00 mV         10m V         (=1%25dight)           60.00 V         10m V         (=1%25dight)           60.00 V         10m V         (=1%25dight)           60.00 M         10m V         (=1%25dight)           60.00 mA         10m A         (=1%25dight)           AC Current <sup>(4)</sup> 60.00 mA         10m A         (=5%25dight)           AC Current <sup>(4)</sup> 60.00 mA         10m A         (=5%25dight)           AC Current <sup>(4)</sup> 60.00 mA         10m A         (=5%25dight)           AC Current <sup>(4)</sup> 20012 ~ 400Hz         10m A         (=5%25dight)           AC Current <sup>(4)</sup> 20012 ~ 400Hz         10m A         (=5%25dight)           AC Current <sup>(4)</sup> 20012 ~ 400Hz         10m A         (=5%25dight)           AC Current <sup>(4)</sup> 20012 ~ 400Hz         10m A         (=6%25dight) </td <td>Maximum Resolution</td> <td>6000</td> <td></td> <td></td>	Maximum Resolution	6000			
DC Voltage   COUNT	Function	Range	Resolution	accuracy	
DC Voltage   6,000		60.00 mV	10uV	(±1%±15digit)	
DC Voltage         DC Voltage         10m V		600.0mV	100uV		
Course   C	DC Voltago	6.000V	1mV		
1000 V	DC Vollage	60.00V	10mV	(±1%±5digit)	
AC Voltage (20Hz ~ 400Hz)         600.0mV         100uV         (*1%±15digit)           AC Voltage (20Hz ~ 400Hz)         600.0mV         1mV         (*1%±5digit)           60.00V         100mV         (*1,5%±5digit)           600.00m         100mV         (*2,15%±5digit)           600.0mA         100uA         (*4%±10digit)           600.0mA         10mA         (*5%±5digit)           600.0mA         10mA         (*4%±10digit)           600.0mA         10mA         (*4%±5digit)           600.0mA         10mA         (*4%±5digit)           600.0mA         10mA         (*5%±5digit)           600.0mA         10mA         (*5%±5digit)           600.0mA         10mA         (*5%±5digit)           600.0mA         10mA         (*5%±5digit)           600.0mC         10mA         (*5%±5digit)           600.0mC         10mA         (*5%±5digit)           600.0mC         10mA         (*6%±5digit)           600.0mC         10mC         (*2,4%±5digit)           600.0mC         10mC         (*4,5%±5digit)           600.0mC         10mC         (*4,5%±5digit)           600.0mC         10mC         (*4,5%±5digit) <t< td=""><td></td><td>600.0V</td><td>100mV</td><td></td></t<>		600.0V	100mV		
AC Voltage (20Hz ~ 400Hz)         6000W         10MW         (±1%±5digit)           60.00V         10mW         (±1%±5digit)           60.00V         100mW         (±15%±5digit)           60.00 mA         10uA         (±4%±10digit)           60.00 mA         100uA         (±4%±10digit)           60.00 mA         10mA         (±5%±5digit)           AC Current <sup>(2)</sup> (20Hz ~ 400Hz)         60.00 mA         10uA         (±4%±5digit)           AC Current <sup>(2)</sup> (20Hz ~ 400Hz)         60.00 mA         10mA         (±5%±5digit)           AC Current <sup>(2)</sup> (20Hz ~ 400Hz)         60.00 mA         10mA         (±5%±5digit)           AC Current <sup>(2)</sup> (20Hz ~ 400Hz)         60.00 mA         10mA         (±5%±5digit)           AC Current <sup>(2)</sup> (20Hz ~ 400Hz)         60.00 mA         10mA         (±5%±5digit)           AC Current <sup>(2)</sup> (20Hz ~ 400Hz)         60.00 mA         10mA         (±5%±5digit)           AC Current <sup>(2)</sup> (20Hz ~ 400Hz)         60.00 mA         10mA         (±5%±5digit)           AC Current <sup>(2)</sup> (20Hz ~ 400Hz)         100 mA         (±5%±5digit)           AC Current <sup>(2)</sup> (20Hz ~ 400Hz)         100 mA         (±5%±5digit)           AC Current <sup>(2)</sup> (20Hz ~ 400Hz)         100 mA         (±5%±5digit)           AC Current <sup>(2)</sup> (20Hz		1000 V	1V		
AC Voltage (20Hz ~ 400Hz)         6.000V         1mV         (±1%±5digit)           60.00V         100mV         (±1,5%±5digit)         (±1,5%±5digit)           DC Current <sup>(1)</sup> 60.00 mA         100uA         (±4%±10digit)         (±5%±5digit)           60.00 mA         100uA         (±5%±5digit)         (±5%±5digit)           AC Current <sup>(2)</sup> (20Hz ~ 400Hz)         60.00 mA         100uA         (±4%±10digit)           AC Current <sup>(2)</sup> (20Hz ~ 400Hz)         60.00 mA         100uA         (±4%±5digit)           AC Current <sup>(2)</sup> (20Hz ~ 400Hz)         60.00 mA         10mA         (±5%±5digit)           AC Current <sup>(2)</sup> (20Hz ~ 400Hz)         60.00 mA         10mA         (±5%±5digit)           AC Current <sup>(2)</sup> (20Hz ~ 400Hz)         60.00 mA         10mA         (±5%±5digit)           AC Current <sup>(2)</sup> (20Hz ~ 400Hz)         60.00 mA         10mA         (±5%±5digit)           AC Current <sup>(2)</sup> (20Hz ~ 400Hz)         60.00 mA         10mA         (±5%±5digit)           AC Current <sup>(2)</sup> (20Hz ~ 400Hz)         60.00 mA         10mA         (±5%±5digit)           AC Current <sup>(2)</sup> (20Hz ~ 400Hz)         10mA         (±5%±5digit)           AC Current <sup>(2)</sup> (20Hz ~ 400Hz)         10mA         (±5%±5digit)           AC Current <sup>(2)</sup> (20Hz ~ 400Hz)         10mA		60.00 mV	10uV	(±1%±15digit)	
60,00V   10mV   (±1%±5digit)   (±1,5%±5digit)   (±1,5%		600.0mV	100uV		
60,00V   10mV   600,00V   10mV   600,00V   10mV   600,00V   10V   (±1.5%±5digit)   60,00 mA   10uA   (±4%±10digit)   600,00mA   100uA   (±5%±5digit)   60,000 mA   10mA   (±5%±5digit)   60,000 mA   10mA   (±4%±10digit)   600,00m   60,000 mA   10mA   (±4%±5digit)   600,00m   600,00m   10mA   (±4%±5digit)   600,00m   10mA   (±5%±5digit)   600,00m   10mP   (±5%±5digit)   600,00m	AC Voltage (20Hz ~ 400Hz)	6.000V	1mV	(+1%+5digit)	
PSOV   1V   (±1.5%±5digit)		60.00V	10mV	(±1 /u±Juigit)	
DC Current <sup>(1)</sup> 60.00 mA         10uA         (±4%±10digit)           600.0 mA         100uA         (±5%±5digit)           10.00 A         10mA         (±5%±5digit)           AC Current <sup>(2)</sup> (20Hz ~ 400Hz)         60.00 mA         10uA         (±4%±10digit)           600.0 mA         100uA         (±4%±5digit)           600.0 mA         10mA         (±5%±5digit)           10.00 A         10mA         (±5%±5digit)           600.0 n         0.1 n         (±5%±5digit)           600.0 n         10 n         (±1%±5digit)           600.0 n         10 n         (±1%±5digit)           600.0 n         10 n         (±1%±5digit)           600.0 n         10 n         (±4%±5digit)           600.0 n         10 n         (±4%±5digit) <td< td=""><td></td><td>600.0V</td><td>100mV</td><td></td></td<>		600.0V	100mV		
DC Current <sup>(1)</sup> 600.0mA         100uA         (±4%±10digit)           AC Current <sup>(2)</sup> (20Hz ~ 400Hz)         60.00 mA         10mA         (±5%±5digit)           AC Current <sup>(2)</sup> (20Hz ~ 400Hz)         600.0mA         100uA         (±4%±10digit)           AC Current <sup>(2)</sup> (20Hz ~ 400Hz)         600.0mA         100uA         (±5%±5digit)           AC Current <sup>(2)</sup> (20Hz ~ 400Hz)         10.00 A         10mA         (±5%±5digit)           AC Current <sup>(2)</sup> (20Hz ~ 400Hz)         60.00 A         10mA         (±5%±5digit)           AC Current <sup>(2)</sup> (20Hz ~ 400Hz)         60.00 A         10mA         (±5%±5digit)           AC Current <sup>(2)</sup> (20Hz ~ 400Hz)         60.00 A         10mA         (±5%±5digit)           AC Current <sup>(2)</sup> (20Hz ~ 400Hz)         100 C         (±1%±5digit)           AC Current <sup>(2)</sup> (20Hz ~ 400Hz)         100 C         (±1%±5digit)           AC Current <sup>(2)</sup> (20Hz ~ 400Hz)         100 C         (±1%±5digit)           AC Current <sup>(2)</sup> (20Hz ~ 400Hz)         100 C         (±1%±5digit)           AC Current <sup>(2)</sup> (20Hz ~ 400Hz)         100 C         (±1%±5digit)           AC Current <sup>(2)</sup> (20Hz)         40.00Hz         0.01 F         (±4%±10digit)           AC Current <sup>(2)</sup> (20Hz)         40.00Hz         10 F         (±5%±5digit)           AC C		750 V	1V	(±1.5%±5digit)	
DC Current <sup>(1)</sup> 600.0mA         100uA         (±5%±5digit)           AC Current <sup>(2)</sup> (20Hz ~ 400Hz)         60.00 mA         10uA         (±4%±10digit)           AC Current <sup>(2)</sup> (20Hz ~ 400Hz)         600.0mA         100uA         (±4%±5digit)           AC Current <sup>(2)</sup> (20Hz ~ 400Hz)         600.0mA         10mA         (±5%±5digit)           AC Current <sup>(2)</sup> (20Hz ~ 400Hz)         600.0mA         10mA         (±5%±5digit)           AC Current <sup>(2)</sup> (20Hz ~ 400Hz)         600.0mA         10mA         (±5%±5digit)           AC Current <sup>(2)</sup> (20Hz ~ 400Hz)         600.0mA         10mA         (±5%±5digit)           AC Current <sup>(2)</sup> (20Hz ~ 400Hz)         100         (±1%±5digit)         (±1%±5digit)           AC Current <sup>(2)</sup> (20Hz ~ 400Hz)         1000         (±1%±5digit)         (±1%±5digit)           AC Current <sup>(2)</sup> (20Hz ~ 400Hz)         1000         (±1%±5digit)         (±1%±5digit)           AC Current <sup>(2)</sup> (20Hz ~ 400Hz)         1000         (±1%±5digit)         (±1%±5digit)           AC Current <sup>(2)</sup> (20Hz ~ 400Hz)         1000         (±1%±5digit)         (±1%±5digit)           AC Current <sup>(2)</sup> (20Hz)         4000m         1000         (±1%±5digit)         (±1%±5digit)           AC Current <sup>(2)</sup> (20Hz)         4000m         1000         (±1%±5digit)         (±		60.00 mA	10uA	(+49/+10digit)	
6.000 A   1mA   10mA   (±5%±5digit)	DC Current[1]	600.0mA	100uA	(±470±10digit)	
10.00 A 10mA (±4%±10digit) 600.0m A 100uA (±4%±5digit) 600.0m A 100uA (±4%±5digit) 600.0m A 10mA (±5%±5digit) 600.0m A 10m A (±5%±5digit) 600.0m A 10m A (±1%±5digit) 600.0m A 10m A (±4%±5digit) 600.0m A 10m A (±5%±5digit) 600.0m A	DC Cullette	6.000 A	1mA	(, E0/, Ediai+\	
AC Current <sup>2]</sup> (20Hz ~ 400Hz) 600.0mA 100uA 1mA (±5%±5digit) (±5%±5digit)  600.0C 0.1Ω 600.0CΩ 10Ω (±1%±5digit) (±4%±5digit) (±4%±5digit) (±4%±5digit) (±4%±5digit) (100 (±4%±5digi		10.00 A	10mA	(±5%±5ulgit)	
AC Current <sup>2)</sup> (20Hz ~ 400Hz)       6.000 A       1mA       (±5%±5digit)         10.00 A       10mA       (±5%±5digit)         Resistance       600.00 Ω       0.1Ω         60.00 KΩ       10Ω       (±1%±5digit)         600.00 KΩ       100Ω         60.00 MΩ       1kΩ         60.00 MΩ       10kΩ       (±4%±5digit)         40.00 F       0.01nF       (±4%±10digit)         400.00 F       0.1nF       (±5%±5digit)         40.00 F       10nF       (±5%±5digit)         Diode       0 ~ 2V		60.00 mA	10uA	(±4%±10digit)	
6.000 A       1mA       (±5%±5digit)         10.00 A       10mA       (±5%±5digit)         Resistance       600.00 Ω       0.1Ω       (±1%±5digit)         60.00 ΚΩ       100Ω       (±1%±5digit)         60.00 ΚΩ       100Ω       (±4%±5digit)         6.000 ΜΩ       10kΩ       (±4%±5digit)         40.00 Γ       0.01nF       (±4%±10digit)         400.00 F       0.1nF       (±5%±5digit)         40.00 F       10nF       (±5%±5digit)         400.00 F       10nF       (±5%±5digit)         Diode       0 ~ 2V	A.C. Curropt <sup>[2]</sup> (20117 400117)	600.0mA	100uA	(±4%±5digit)	
10.00 A 10mA	AC CUITETIE* (20H2 ~ 400H2)	6.000 A	1mA	/. F0/. Fd:=:\	
Resistance       6.000ΚΩ       10Ω       (±1%±5digit)         60.00ΚΩ       100Ω       (±1%±5digit)         6.000ΜΩ       1kΩ       (±4%±5digit)         60.00MΩ       10kΩ       (±4%±5digit)         40.00nF       0.01nF       (±4%±10digit)         400.0nF       0.1nF       (±5%±5digit)         40.00uF       10nF       (±5%±5digit)         Diode       0 ~ 2V		10.00 A	10mA	(±5%±5ulgit)	
Resistance       60.00KΩ       10Ω       (±1%±5digit)         600.0KΩ       100Ω $\frac{100}{100}$ 60.00MΩ       1kΩ $\frac{100}{100}$ 40.00nF       0.01nF $\frac{100}{100}$ 40.00nF       0.1nF $\frac{100}{100}$ 40.00uF       1nF $\frac{100}{100}$ Diode       0 ~ 2V		600.0Ω	0.1Ω		
Resistance $600.0$ KΩ $100$ Ω $6.000$ MΩ $1$ kΩ $60.00$ MΩ $10$ kΩ       (±4%±5digit) $40.00$ nF $0.0$ 1nF       (±4%±10digit) $400.0$ nF $0.1$ nF       (±5%±5digit) $40.00$ uF $10$ nF       (±5%±5digit)         Diode $0 \sim 2$ V		6.000ΚΩ	1Ω		
$\begin{array}{c ccccccccccccccccccccccccccccccccccc$	Parista a sa	60.00ΚΩ	10Ω	(±1%±5digit)	
$\begin{array}{cccccccccccccccccccccccccccccccccccc$	Resistance	600.0ΚΩ	100Ω		
40.00nF     0.01nF     (±4%±10digit)       400.0nF     0.1nF       4.000uF     1nF       40.00uF     10nF       400.0uF     100nF   Diode  O ~ 2V		6.000ΜΩ	1kΩ		
Capacitance     400.0nF     0.1nF       4.000uF     1nF       40.00uF     10nF       400.0uF     100nF   Diode  O ~ 2V		60.00ΜΩ	10kΩ	(±4%±5digit)	
Capacitance     4.000uF     10nF       40.00uF     100nF       Diode     0 ~ 2V		40.00nF	0.01nF	(±4%±10digit)	
40.00uF 10nF (±5%±5digit) 400.0uF 100nF  Diode 0 ~ 2V		400.0nF	0.1nF		
40.00uF 10nF 400.0uF 100nF Diode 0 ~ 2V	Capacitance	4.000uF	1nF	(.E0(.Edia;t)	
Diode 0 ~ 2V		40.00uF	10nF	(±5%±5algit)	
		400.0uF	100nF		
Continuity <50Ω Buzzer sounds	Diode	0 ~ 2V			
	Continuity	<50Ω Buzzer sounds			

Note: [1], [2] For rank A range, the measurement time should be less than 10s, the interval time should be more than 15 minutes.

# Technical Specifications

# • Oscilloscope

Acquisition System	
Sampling Types	Real time, Equivalent
Sampling Mode	Sampling, Peak detection, Average
Average Times	4, 16, 32, 64, 128, 256

Input System		
Input Coupling	AC, DC, GND	
Input Impedance	1MΩ±2% , 18pf±3pf	
Probe Attenuation Factor	10X	
Probe Attenuation Factors Set(V)	1X, 5X , 10X, 50X , 100X, 500X , 1000X	
channels from earth ground, between two channels references	Overvoltage Category CAT I&CAT II CAT III	Maximum Voltage 1000Vrms 600Vrms
between Multimeter input reference and the ground	Overvoltage Category CAT I&CAT II CAT III	Maximum Voltage 600Vrms 300Vrms
Max. input Voltage for BNC	Overvoltage Category  1x CAT I&CAT II  1x CAT III  10x CAT I&CAT II  10x CAT III	Maximum Voltage 300Vrms 150Vrms 1000Vrms 600Vrms
Max. input Voltage for Multimeter input port	Voltage port Current port(mA)	DC 1000V, AC 750V AC 250V/10A
	Current port(A)	AC 250V/600mA
Single Channel Common Mode Rejection, typical	>100:1 50MHz	
Channel-to-Channel Isolation	>35dB	

Horizontal System				
Real time Sample Rate	Single Channel :50Sa/s ~ 1GSa/s Double Channels: 500MSa/s			
Equivalent Sample Rate	50GSa/s			
Interaction Mode	Line, (Sinx)/x			
	Channel Mode	Sample Rate	Normal	Deep
Memory Depth	Single Channel	1Gsa/s	40kpts	2Mpts
	Double Channels	≤ 500MSa/s	20kpts	1Mpts
Display Mode	MAIN, WINDOW, ZOOM, SCAN, X-Y			
Time Base Accuracy	±50ppm (measured over 1ms interval)			
Horizontal Scan Range	2.5ns/div - 50s/div(SHS1000) Scan mode: 100ms/div ~ 50s/div (1-2.5-5 order )			

Vertical System	
Vertical Sensitivity	5mV/div - 100V/div(1-2-5 order )
Channel Voltage Offset Range	5mV-200mV: ±1.6V 206mV-10V: ±40V 10.2V-100V: ±400V
Vertical Resolution	8 bit
Channels	2
Analog Bandwidth	100MHz (SHS1102) 60MHz(SHS1062)
Single Bandwidth	100MHz (SHS1102) 60MHz(SHS1062)
Lower Frequency(AC-3dB)	≤ 10Hz (at input BNC)
DC Gain Accuracy	5mv/div-100v/div: ≤ ±3%
DC Measurement Accuracy ≤ 100mv/div	±[3.0%X(  reading  +  offset  )+1% X  offset +0.2div+2mV]
DC Measurement Accuracy > 100mv/div	±[3.0%X(  reading  +  offset  )+1% X  offset +0.2div+100mV]
Rise Time	3.5ns Typical (SHS1102) 5.8ns Typical (SHS1062)
Vertical Input Coupling	AC, DC, GND
Math Operation	+, -, * , /, FFT
FFT	Window Mode: Hanning, Hamming, Blackman, Rectangular Sampling: 1024 points
Bandwidth Limiter	20MHz (-3dB)

Trigger System	
Trigger Types	Edge, Pulse Width, Video, Slope, Alternative
Trigger Source	CH1, CH2
Trigger Modes	Auto, Normal, Single
Trigger Coupling	AC, DC, LF rej, HF rej
Trigger Level Range	CH1, CH2: ±6 divisions from center of screen
Trigger Displacement	Pre-trigger: (Memory depth/(2*sampling)), Delay Trigger: 268.04div
Holdoff Range	100ns - 1.5s
Edge Trigger	Edge Type: Rising, Falling, Rising and Falling
Pulse Width Trigger	Trigger Modes: ( $>$ , $<$ , $=$ ) Positive Pulse Width, ( $>$ , $<$ , $=$ )Negative Pulse Width Pulse Width Range: 20ns - 10s
Video Trigger	Support Signal Formats: PAL/SECAM, NTSC Trigger Condition: Odd Field, Even Field, All Lines, Line Num
Slope Trigger	( > , < , = ) Positive slope, ( > , < , = ) Negative slope Time: 20ns-10s
Alternative Trigger	CH1 Trigger Type: Edge, Pulse, Video, Slope CH2 Trigger Type: Edge, Pulse, Video, Slope

X-Y Mode	
X-Pole Input /Y-Pole Input	Channel 1 (CH1) / Channel 2 (CH2)
Sample Frequency	XY mode has a breakthrough that trad oscilloscopes restrict sampling rate at 1MSa/s and supports 5KSa/s ~ 500MSa/s:

Measure System	
Auto Measure (32 Types)	Vpp, Vmax, Vmin, Vamp, Vtop, Vbase, Vavg, Mean, Crms, Vrms, ROVShoot, FOVShoot, RPREShoot, FPREShoot, Rise time, Fall time, Freq, Period, + Wid, - Wid, - Dut, - Dut, BWid, Phase, FRR, FRF, FFF, FFF, LRR, LRF, LFF, LFF
Cursor Measure	Manual mode, Track mode and Auto mode

Control Panel Function	
Auto Set	Auto adjusting the Vertical, Horizontal system and Trigger Position
Save/Recall	Support 2 group referenced waveforms, 20 group setups,10 group captured waveforms internal storage/recall function and USB flash driver storage function

Hard Ware Frequency Counter	
Reading Resolution	1Hz
Range	DC Couple, 10Hz to MAX Bandwidth
Signal Types	Satisfying all Trigger signals(Except Pulse width trigger and Video Trigger)

# Multimeter

Maximum Resolution	6000 counts
Measure Function	DCV, ACV, DCI, ACI, Resistance, Diode, Capacitance, Continuity
Max Input Voltage	AC(Vrms): 750V (AC frequency :20Hz~400Hz)DC :1000V
Max Input Current	AC (Vrms): 10A (AC frequency: 20Hz~400Hz)DC: 10A
Impedance	10ΜΩ

# • Recorder

Scope TrendPlot	
Display	All, Normal
Record Size	800K points, more than 24 hours
Record Channel	2 channels
Cursor, Zoom	Yes
Manual Mode	Yes

Meter TrendPlot	
Display	All, Normal
Record Size	1.2M points
Record Channel	1 channel
Cursor, Zoom	Yes
Manual Mode	Yes

Scope Record		
Function	Record scope waveforms, Replay recorded waveforms	
Acquisition Mode	Scan Mode	
Time	Record mode: recording time Replay mode: replay time	
Sets	Viewer: full screen, split screen  Record mode: continuous, single  Replay mode: point, frame  Save mode: Internal memory	
Default	Viewer: split screen Record mode: continuous Replay mode: point Save mode: Internal memory	
Record Size	Total: 7M points Single channel: 7M points single channel Double channels: 3.5M points per channel At different time base, get max record time, e.g. time base 100ms, each point counts 0.04ms, Total Time = 7000000*0.04ms = 4.6min	
Record Manual	Start, Pause, Stop, Continue	
Replay Manual	Start, Pause, Stop, Continue, Previous, Next,	

# Generic Specification

Display System	
Display Mode	5.7 inch TFT color LCD
Resolution	320 horizontal by 234 vertical pixels
Display Color	24 bit
Display Contrast	150:1
Backlight Intensity	300nit
Waveform Display Range	8 x 12 div
Waveform Display Mode	Point, Vector
Persist	Off, 1 sec, 2 sec, 5 sec, Infinite
Menu Display	2 sec, 5 sec, 10 sec, 20 sec, Infinite
Screen-Saver	Off, 1min, 2min, 5min, 10min, 15min, 30min, 1hour, 2hour, 5hour
Skin	Classical, Modern, Tradition, Succinct
Waveform Interpolation	Sinx, X
Color model	Normal , Invert
Language	Simplified Chinese, Traditional Chinese, English, Arabic, French, German, Russian, Spanish, Portuguese, Japanese, Korean, Italian

Power		
Line Power Adapter	Input voltage	100V-240V 50/60Hz
	Output voltage	9V 4A
Battery	7.4VDC, 5000mAh, persisting about 4 hours	
Charge time	About 4 hours	

Environments	
Temperature	Operating: 0 ~ 45°C Storage: -20°C ~ 70°C
Cooling	Internal fan used
Humidity	85% RH, 40℃
Height	3000m
Electromagnetic Compatibility	2004/108/EC Directive Applicable standards EN 61326-1:2006 EN 61000-3-2:2006 + A2:2009/ EN 61000-3-3:2008
Safety	2006/95/EC Low Voltage Directive EN 61010-1:2010/EN 61010-031:2002+A1:2008

Mechanical		
Size	length	259.5mm
	width	163.2mm
	height	53.3mm
Weight	1.5Kg	

# Ordering Information

• SHS1000 series Handheld Digital Oscilloscope

Mode	ТҮРЕ	
SHS1102	100MHz	
SHS1062	60MHz	
Standard accessories		
A 9V, 4A, power adapter		
Two special 10: 1, CATII 1000V, CATIII 600V, 100MHz oscilloscope probes		
Two test leads for multimeter		
Probe calibration accessory		
A USB data transmitting cable		
Quick start		
Certificate of calibration		

# SHS1000 Series Handheld Digital Oscilloscope



SIGLENT Technologies Co., Ltd Add: Bldg No.4 & No.5, Antongda Industrial Zone, 3rd Liuxian Road, Bao'an District, Shenzhen, 518101, China Tel: + 86 755 3688 7876

Fax: + 86 755 3359 1582 Email: sales@siglent.com Website: int.siglent.com

#### USA:

SIGLENT Technologies America, Inc 6557 Cochran Rd Solon, Ohio 44139 Tel: 440-398-5800 Toll Free 440-300 1311

Fax: 440-399-1211 Email: info@siglent.com Website: www.siglentna.com

#### **Europe:**

SIGLENT Technologies Germany GmbH Add: Liebigstrasse 2-20, Gebaeude 14, 22113 Hamburg Germany

Tel: +49(0)-819-95946 Fax: +49(0)-819-95947 Email: info-eu@siglent.com Website: www.siglenteu.com



#### **About SIGLENT**

SIGLENT is an international high-tech company, concentrating on R&D, sales, production and services of electronic test & measurement instruments.

SIGLENT first began developing digital oscilloscopes independently in 2002. After more than a decade of continuous development, SIGLENT has extended its product line to include digital oscilloscopes, function/arbitrary waveform generators, RF generators, digital multimeters, DC power supplies, spectrum analyzers, vector network analyzers, isolated handheld oscilloscopes, electronic load and other general purpose test instrumentation. Since its first oscilloscope, the ADS7000 series, was launched in 2005, SIGLENT has become the fastest growing manufacturer of digital oscilloscopes. We firmly believe that today SIGLENT is the best value in electronic test & measurement.

Follow us on Facebook: SiglentTech

